



Rove Concepts

Evelyn Outdoor Right Arm Chaise

Created with an eye for beautiful details, the Evelyn Outdoor Right Arm Chaise enhances any outdoor lounge space. Set on slender metal legs that elevates Evelyn's contemporary silhouette for an airy, float-like effect. Consisting of fast dry foam wrapped in UV resistant fabric and generously-sized seats, the Evelyn Modular Collection is an elegant and comfortable choice for any outdoor living area.

See the entire [Outdoor Evelyn Collection](#) here.

Also available in an [outdoor modular sectional](#) here.

Details

- Fast dry foam
- Solid stainless steel legs available in chrome or matte black finish
- UV resistant fabric seat
- Includes two throw cushions and connector
- Available as preset or custom modular configurations
- Firm Feel (Learn more about our sofa firmness [here](#).)
- Assembly required

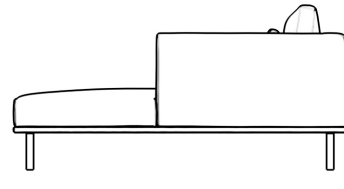
Dimensions

70 in x 35 in x 28.3 in (Width x Depth x Height)

Seat Height: 16.5 in

All measurements are approximations.


16.5" | 42cm



28.3" | 72cm

70" | 177.8cm

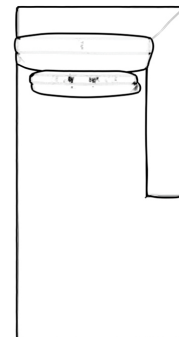
7.9" | 20cm



28.3" | 72cm

35" | 89cm

70" | 177.8cm



40" | 101.6cm